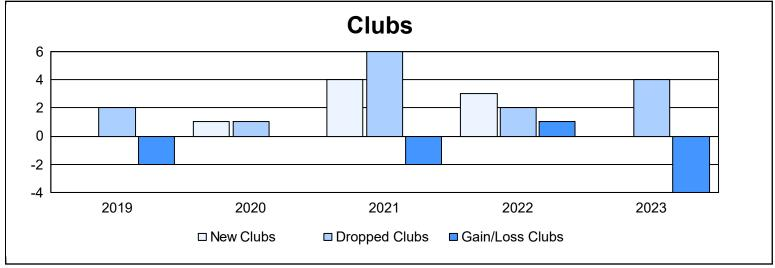
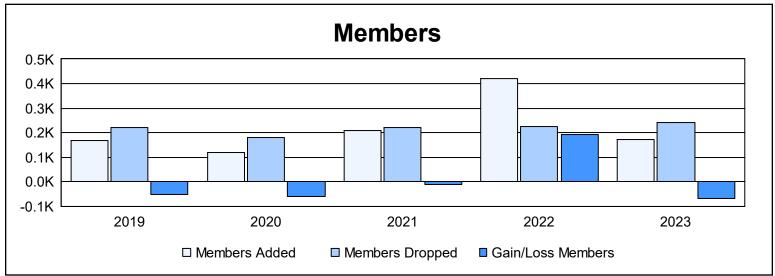
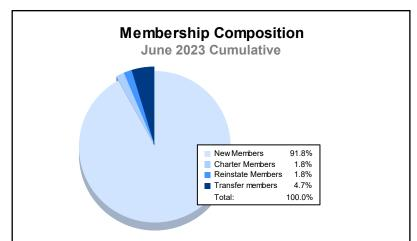
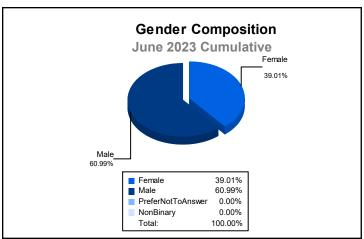
District 2 T1 As of June 2023 Cumulative

Year	New Clubs	Dropped Clubs	Gain/ Loss Clubs	New Members	Charter Members	Reinstate Members	Transfer Members	Total Member Added	Total Members Dropped	Gain/ Loss Members
2018-2019	0	2	-2	129	5	30	5	169	222	-53
2019-2020	1	1	0	65	53	1	2	121	182	-61
2020-2021	4	6	-2	115	87	6	1	209	222	-13
2021-2022	3	2	1	268	107	41	4	420	226	194
2022-2023	0	4	-4	157	3	3	8	171	241	-70
Average	2	3	-1	147	51	16	4	218	219	-1









MBR0065 Page 2 of 2 5/10/2024 0:26:28PM